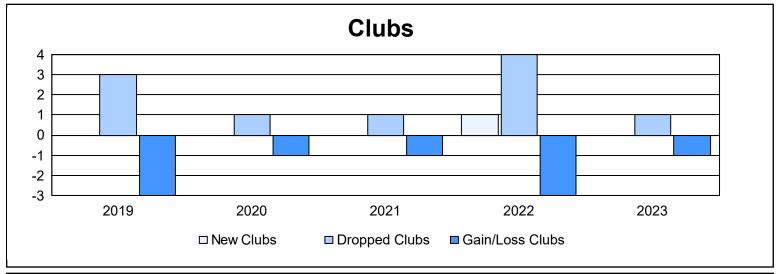
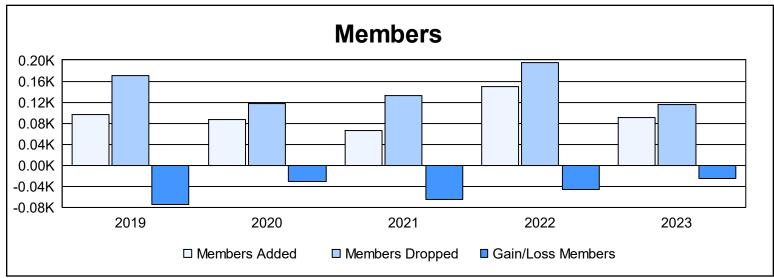
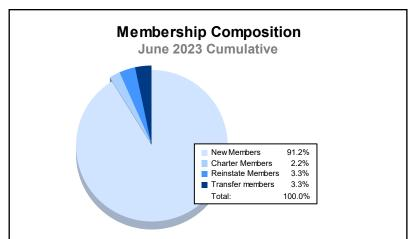
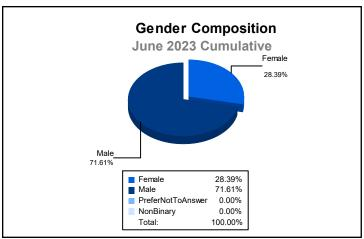
District 26 M3 As of June 2023 Cumulative

Year	New Clubs	Dropped Clubs	Gain/ Loss Clubs	New Members	Charter Members	Reinstate Members	Transfer Members	Total Member Added	Total Members Dropped	Gain/ Loss Members
2018-2019	0	3	-3	79	4	8	6	97	171	-74
2019-2020	0	1	-1	75	1	3	7	86	117	-31
2020-2021	0	1	-1	60	0	2	4	66	132	-66
2021-2022	1	4	-3	94	25	18	12	149	196	-47
2022-2023	0	1	-1	83	2	3	3	91	116	-25
Average	0	2	-2	78	6	7	6	98	146	-49









MBR0065 Page 2 of 2 9/8/2023 4:14:11PM